When Push Came to Shove: COVID-19 and Debt Crises in Low- and Middle-Income Countries

Christina Laskaridis

PhD Candidate


217924@soas.ac.uk

SOAS Economics Department

6th May 2020

The Economics of COVID-19 SOAS Webinar Series

Warnings of an upcoming debt crisis have been growing in recent years





African nations slipping into new debt crisis

Financial Times, April 19 2018

African economy + Add to myFT

African debt worries intensify as levels near tipping point

Concerns grow that some African nations have taken to private debt markets too eagerly

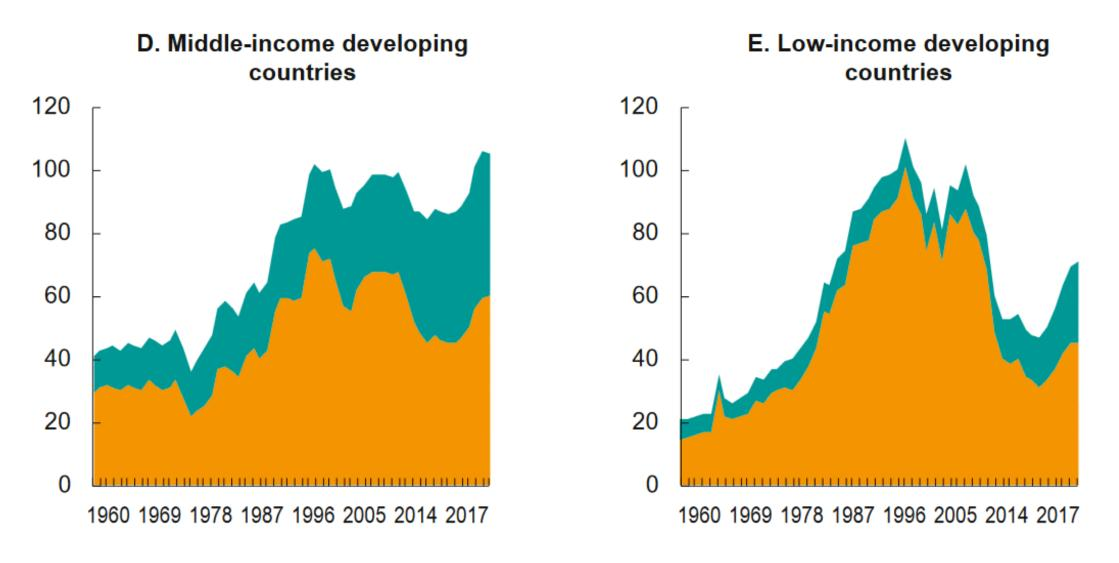
Financial Times, October 20 2017



DEBT VULNERABILITIES IN DEVELOPING COUNTRIES: A NEW DEBT TRAP?

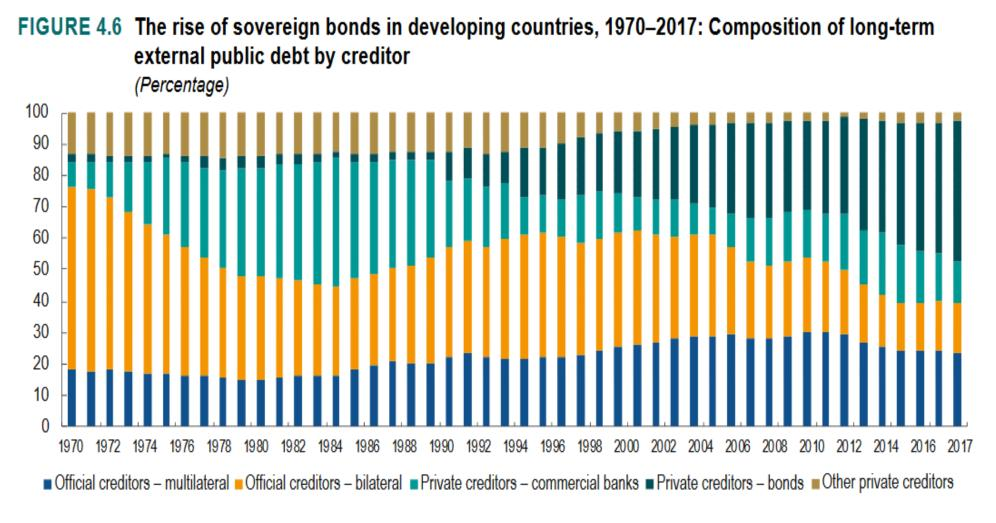
Volume I: Regional and Thematic Analyses





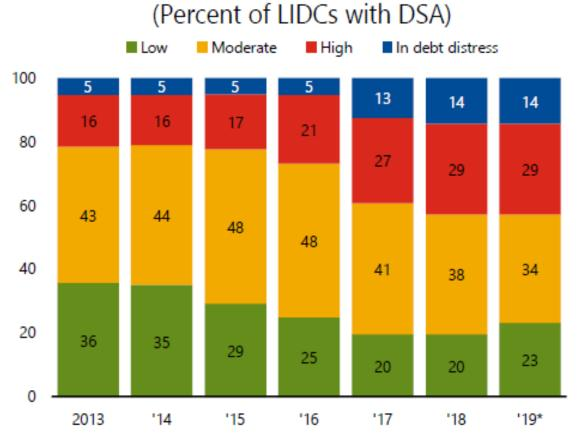


Source: UNCTAD, TDR, 2019



Source: UNCTAD secretariat calculations based on World Bank International Debt Statistics database.

Source: UNCTAD, TDR, 2019



B. Evolution of Risk of Debt Distress

Source: LIC DSA database. * As of July 31, 2019.

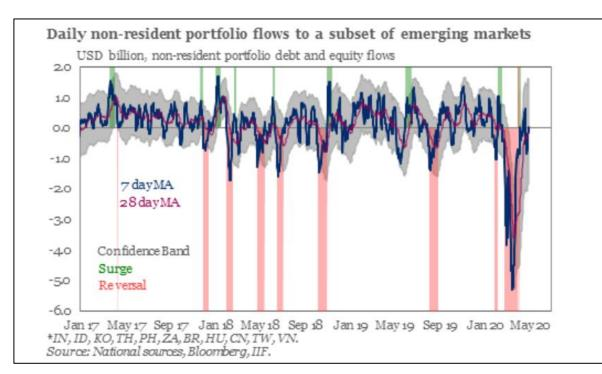
The COVID 19 Debt Deluge

Mar 16, 2020 | JAYATI GHOSH

Sixty-four countries spend more on debt payments than health

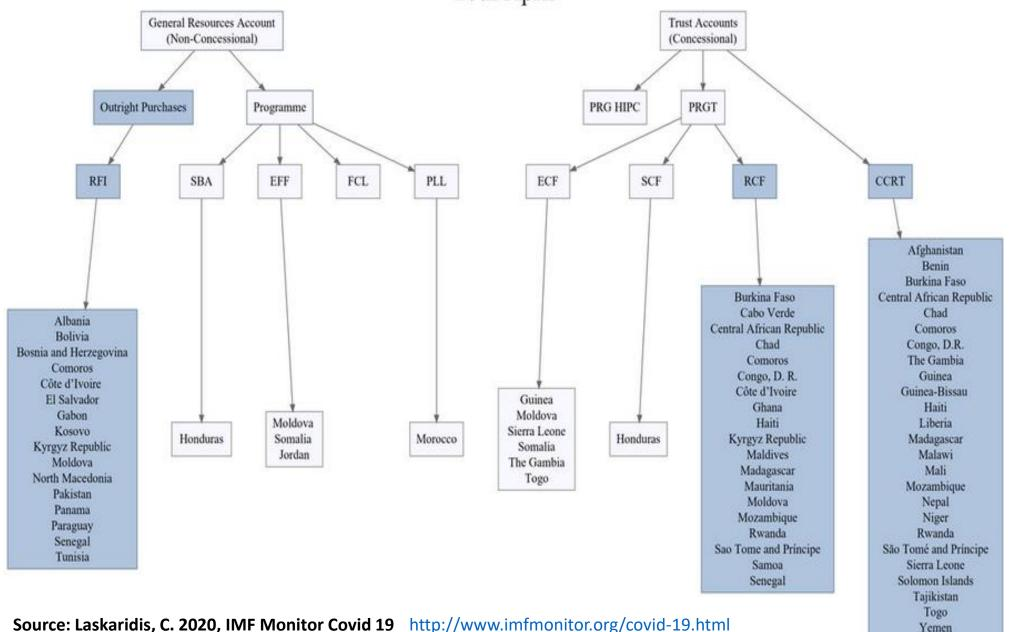
12 APR 2020

JUBILEE DEBT CAMPAIGN



Source: IIF

IMF Approved Financing Requests 27th April



IMF COVID-19 Response Tracker

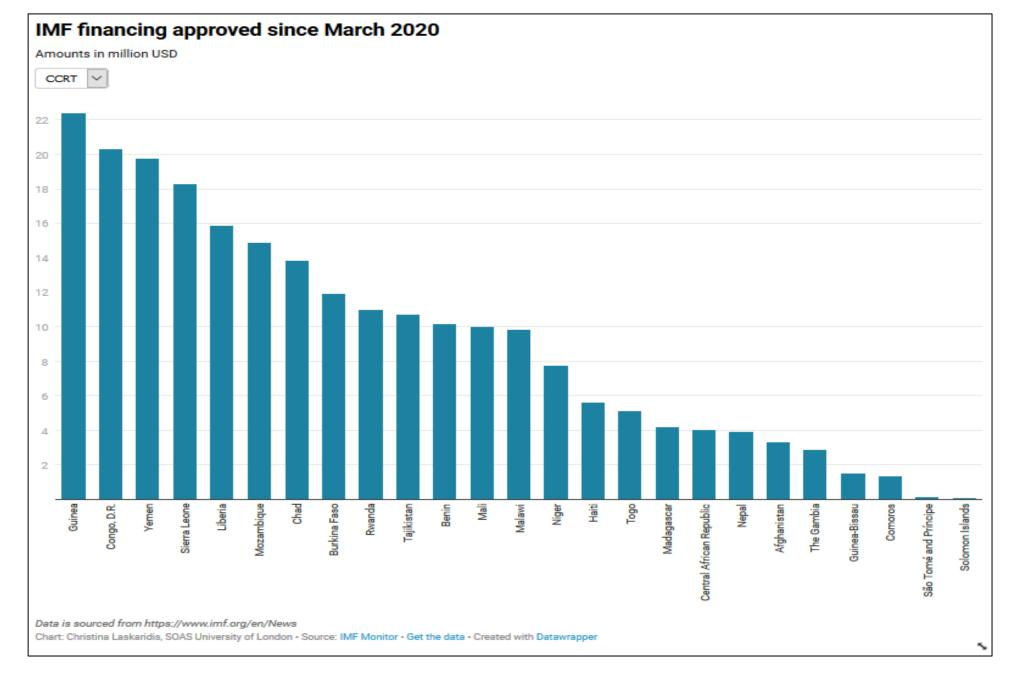
Source: Laskaridis, C. 2020, IMF Monitor Covid 19

IMF Monitor home about the IMF datasets article iv scanner covid-19 contact

	IMF Financing in the time		
Summary of approved IMF financing from all facilities from March 2nd 2020 Source: IMF News: https://www.imf.org/en/News			
Source: IIVIF	News: https://www.imi.org/en/News		1
Table 1	Breakdown by Region	Number of countries	Appoved Requests from all fac
	Sub-Saharan Africa	24	43
	Middle East and Central Asia	10	12
	Latin America and the Caribbean	6	8
	Emerging and developing Europe	5	8
	Emerging and developing Asia	4	4
Table 2	Breakdown by Income Group	Number of Countries	Approved Requests from all fa
	Lower Income Economies	23	38
	Lower Middle Income Economies	16	27
	Upper Middle Income Economies	9	9
	High Income Economies	1	1
Table 3	Facility	Type of support	Approved requests for each fa
	CCRT	Concessional	25
	RFI	Non concessional	16
	DOF		24

Sense Tracker Transparency Tracker Realism Tracker

http://www.imfmonitor.org/covid-19.html



Selected References

- Bonizzi, B, Laskaridis, C. & Toporowski, J. 2019, 'Global Liquidity, the Private Sector and Debt Sustainability in Sub-Saharan Africa', *Development and Change*, vol. 50, no. 5, pp. 1430-1454. <u>https://doi.org/10.1111/dech.12507</u>
- Dette & Développement, 2020, "The Paris Club" Available here.
- Gallagher, K., Ocampo, J.A., Volz, U., (2020), IMF Special Drawing Rights: A key tool for attacking a COVID-19 financial fallout in developing countries, Available <u>here</u>.
- IMF, 2020, "Enhancing the Emergency Financing Toolkit—Responding To The COVID-19 Pandemic" Available <u>here</u>.
- Laskaridis, C., 2020, IMF Monitor Covid 19 Database, Available here
- Laskaridis, Legrand and Toussaint (2020) in Mader, P., Mertens, D., and van der Zwan, N. (2020) The Routledge International Handbook of Financialization, Available <u>here</u>.